## TURKISH JOURNAL of ONCOLOGY



# The Effect of Telehealth Intervention on Symptom Management in Cancer Patients: A Systematic Review

**□** Figen AKAY,<sup>1</sup> **□** Özlem ÖRSAL<sup>2</sup>

<sup>1</sup>Department of Support Services, T.R. Ministry of Environment, Urbanization and Climate Change, Office of Institutional Medicine, Ankara-Türkiye

#### **OBJECTIVE**

The objective of this study was to evaluate the effect of telehealth application on symptom management in cancer patients.

### **METHODS**

Literature search on the subject was searched in Ebscohost, Cochrane Library, ProQuest, PubMed, Science Direct, Google Scholar, Web of Science, and DergiPark databases between April 1 and May 1, 2023. The inclusion and exclusion criteria of the study were determined in accordance with the population, intervention, comparison, outcome and study design, studies published in peer-reviewed journals in systematic review, published in English and Turkish, with cancer patients aged 18 years and over, and the full text of which can be accessed. RoB 2 and ROBINS-l assessment tools were utilized to evaluate the risk of bias in the included studies.

### RESULTS

In the study, 877 studies were analyzed and randomized controlled (n=10) and quasi-experimental studies (n=3) were identified that met the inclusion criteria. It was determined that the physiological and psychological symptoms decreased and the quality of life increased with the telehealth applications. In only one study, it was determined that telehealth application did not change the quality of life, and in another study, it had no effect on diarrhea symptoms.

### CONCLUSION

There is no optimal duration and technique of telehealth application used in symptom control of cancer diseases. The applied telehealth method has increased the quality of life by providing symptom control. For this reason, it is recommended that health professionals should include telehealth applications in the care practices of cancer patients, both in symptom control and in improving their quality of life.

**Keywords:** Cancer; nursing; symptom; symptom management; telehealth. Copyright © 2024, Turkish Society for Radiation Oncology

### INTRODUCTION

Cancer, a major health problem involving sequential mutations, uncontrolled cell proliferation and homeostatic imbalance, is the second leading cause of death worldwide.[1,2] According to the 2021 data of the Turkish Statistical Institute, cancer ranks second after deaths from circulatory system diseases in our country and its incidence is 14.0%.[3] According to the Global Cancer Observatory (Globocan) 2020 data, 17.6% lung cancer,

Received: June 15, 2023 Revised: July 31, 2023 Accepted: August 30, 2023 Online: November 20, 2023 Accessible online at:

www.onkder.org



<sup>&</sup>lt;sup>2</sup>Department of Public Health Nursing, Eskişehir Osmangazi University, Eskişehir-Türkiye

10.3% breast cancer, and 9.1% colorectal cancer are among the most common cancers in Türkiye.[4] While there were 19.3 million newly diagnosed cancer patients worldwide in 2020, this number is expected to reach 28.9 million in 2040.[5] The presence of obesity, infections, ultraviolet radiation, and alcohol use are considered cancer risk factors.[6]

Treatment methods for cancer vary according to the stage and characteristics of the disease. Cancer patients experience negative symptoms due to the cancer disease and its treatments. It can cause many problems such as pain, nausea, vomiting, oral mucositis, fatigue, anemia, neutropenia, sleep disorders, and thrombocytopenia. [7] These symptoms negatively affect the quality of life of cancer patients along with physiological, psychological, and social conditions.[8]

Telehealth is the delivery, management, and coordination of health-care services that integrate information and telecommunication technologies to provide a wide range of health-care services.[9,10] Telehealth is a solution to close gaps and inequalities in health-care delivery and reduce pressure on the health-care system.[9] Telehealth systems overcome many of the obstacles in traditional health-care delivery and offer the opportunity for patient-centered healthcare that is both accessible and convenient.[11] Providing symptom management for individuals with chronic diseases such as cancer is one of the important benefits of telehealth services. With the telehealth systems implemented by health professionals, it is possible to evaluate the symptoms that cancer patients frequently experience together with the disease and treatment, the reasons for hospitalization, and infection rates. In this case, it provides symptom management of patients by planning their functional capacities, general health understanding, treatment, care, education, and counseling services. Thus, it increases patients' compliance with treatment and care.[12,13] In addition, telehealth applications provide many positive contributions such as managing many chronic conditions, preventing secondary complications, increasing functional capacity, reducing recurrent hospitalizations, controlling symptom management, improving health outcomes, preventing health inequalities, and providing easy access to health services.[14] Cancer patients need to be supported in symptom management not only in the hospital setting but also at home.[15] Telehealth technologies and services such as telephony, video conferencing, and applications such as internetbased interventions help bring telehealth technologies and services to the patient's home and assist in symptom management without the need to physically come to the hospital.[16] Therefore, telehealth interventions gain importance in terms of easy access to and protection of patients outside the hospital.[17] This systematic review was conducted to evaluate the effect of telehealth application on symptom management in cancer patients.

### **MATERIALS AND METHODS**

The Preferred Reporting Items for Systematic review and Meta-Analysis Protocols (PRISMA-P)[18] reporting checklist was used in the development of the systematic review protocol and manuscript writing.

### **Research Questions**

- Which cancer patient symptoms are addressed through the application of telehealth?
- What telehealth applications are utilized for cancer patients?
  - o Which telehealth methods are used in the management of physiological symptoms in cancer patients?
  - o Which telehealth methods are used in the management of psychological symptoms in cancer patients?
  - o Which telehealth methods are used to improve the quality of life in cancer patients?
- Are telehealth applications effective in symptom management for cancer patients?

### **Search Strategy**

To access the studies subject to this study, the search was limited to research articles published between April 1 and May 2023 between 2000 and 2023 in the Cochrane Library, PubMed, Google Scholar, Web of Science Core Collection, ProQuest Central, Science Direct, and DergiPark databases. Keywords were identified and the keyword combinations presented in Table 1 were used during the search.

### **Inclusion and Exclusion Criteria**

Inclusion and exclusion criteria were determined in accordance with population, intervention, comparison, outcome and study design,[19] and randomized controlled trials and quasi-experimental studies published between 2000 and 2023 were included in the systematic review. In this context, the inclusion and exclusion criteria of the study are combined in Table 2.

Exclusion criteria; studies that do not meet the inclusion criteria, studies written in any language other than Turkish and English, and duplicate studies and studies whose full text cannot be accessed will not be included in the study.

English: Telehealth, Telemedicine, Telenursing, Teleconsultation, eHealth, mHealth, D Based, Cancer Helplines, Cancer, Oncology, Neoplasm, Carcinoma, Tumor, Ma Turkish: Telesağlık, Teletp, Telehemşirelik, Telekonsültasyon, eSağlık, mSağlık, Dijital Kanser yardım hattı, Kanser, Onkoloji, Tümör, Karsinoma, Malign, Sempton, (Telehealth[Title]) OR (Telemedicine[Title]) OR (Telenursing[Title]) OR (Teleconsultat) OR (Digital Health[Title]) OR (Telephone[Title]) OR (Cancer[Title]) OR (Neoplasm[Title/Abstract]) AND ((Symptom[Title]) OR (Tele hemşirelik[Title]) OR (Tele konsültasyo OR (Dijital Sağlık[Title]) OR (Telefon [Title]) OR (Telegram[Title]) OR (Telegra		
English: Teleh Based, Cancer Turkish: Teless Kanser yardım ((Telehealth[TOR (Digital Hehelplines[Title]) ((Tele sağlık[TOR (Dijital Sağhk[Title])) Ahattı[Title])) A ((Semptom vö	arch	
	English: Telehealth, Telemedicine, Telenursing, Teleconsultation, eHealth, mHealth, Digital Health, Telephone, Cellphone, Telegram, Web Based, Cancer Helplines, Cancer, Oncology, Neoplasm, Carcinoma, Tumor, Tumor, Malign, Symptom, Symptom Management Turkish: Telesağlık, Teletıp, Telehemşirelik, Telekonsültasyon, eSağlık, mSağlık, Dijital sağlık, Telefon, Cep telefonu, Telegram, Web tabanlı, Kanser yardım hattı, Kanser, Onkoloji, Tümör, Karsinoma, Malign, Semptom, Semptom yönetimi	Telephone, Cellphone, Telegram, Web m, Symptom Management n, Cep telefonu, Telegram, Web tabanlı,
	keywords ((Telehealth[Title]) OR (Telemedicine[Title]) OR (Telenursing[Title]) OR (Teleconsultation [Title]) OR (eHealth[Title]) OR (Mealth[Title]) OR (Cancer DR (Digital Health[Title]) OR (Telephone[Title]) OR (Cell phone[Title]) OR (Telegram[Title]) OR (Web Based[Title]) OR (Cancer helplines[Title/Abstract])) AND ((Cancer[Title]) OR (Oncology[Title]) OR (Neoplasm[Title]) OR (Carcinoma[Title]) OR (Tumour[Title]) OR (Tumour[Title]) OR (Tumour[Title]) OR (The paragraph of the pa	(eHealth[Title]) OR (mHealth[Title])  b Based[Title]) OR (Cancer inoma[Title]) OR (Tumour[Title]) OR
	keywords ((Tele sağlık[Title]) OR (Tele tıp[Title]) OR (Tele hemşirelik[Title]) OR (Tele konsültasyon [Title]) OR (e Sağlık[Title]) OR (m Sağlık[Title]) OR (Dijital Sağlık[Title]) OR (Telefon [Title]) OR (Cep telefonu[Title]) OR (Telegram[Title]) OR (Web tabanlı[Title]) OR (Kanser yardım hattı[Title]) AND ((Kanser[Title]) OR (Onkoloji[Title]) OR (Tümör[Title]) OR (Karsinoma[Title])) AND ((Semptom[Title/Abstract]) OR (Semptom yönetimi[Title/Abstract]))	e Sağlık[Title]) OR (m Sağlık[Title]) abanlı[Title]) OR (Kanser yardım '((Semptom[Title/Abstract]) OR

Table 2 PICOS	model
PICOS	Description
P (Population)	Individuals aged 18 years or older with cancer Telehealth application
C (Comparison)	Ordinary care
O (Outcome)	Psychological symptoms Physiological symptoms
C (Charles de ciere)	Impact on quality of life Randomized controlled trials
S (Study design)	Quasi-experimental studies

### **Selection of Studies**

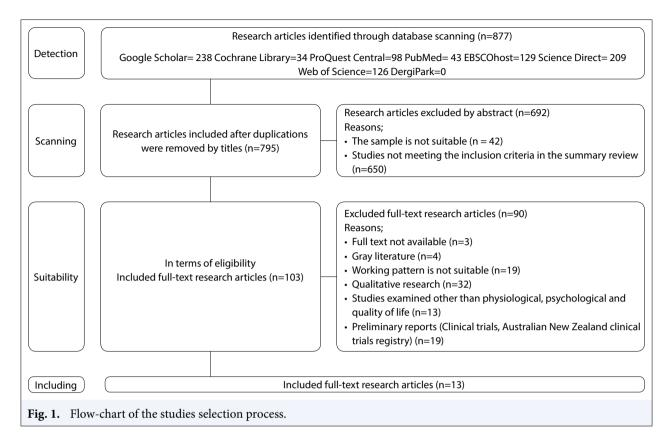
The database search was conducted by the researchers. The PRISMA-P flowchart in Figure 1 was created to document the total number of articles identified in eligible publications along with the total number of publications in each database. The retrieved articles (n=877) were then transferred to the Mendeley library for further parsing and selection of suitable articles for the study. Duplicates (n=82) were found by importing them into the Rayyan Intelligent Systematic Review[20] program from the Mendeley library. It was decided to include n=13 studies by excluding the studies (n=864) with characteristics such as inappropriate study topic and research type and inaccessible full text.

### **Extraction of Study Data**

Two independent researchers (FA-ÖÖ) were involved at each stage of this review. The search strategy, date of searches in each database, search terms, and number of publications found were recorded. A PRISMA-P flowchart was created to document the selection of eligible publications and the total number of articles. The articles found in the scans were exported to create a Mendeley database. Duplications were found by calculating with the Rayyan database. All reviews were used to filter article titles and abstracts by inclusion/exclusion criteria and categorized by one researcher (FA). The other researcher (ÖÖ) examined the titles and summaries in the exclusion category. The full text was independently assessed for appropriateness by two researchers (FA-ÖÖ). For all excluded studies, the reason for exclusion was noted in the PRISMA flowchart. It was approved by the research members before screening began. One researcher (FA) extracted data from the included articles and completed the database. The other researcher (ÖÖ) independently checked the accuracy of the data extraction and database.

### **Methodological Quality**

In terms of the quality of the studies included in the review, ten randomized controlled trials21 were evaluated



by the investigators (FA, ÖÖ) according to the checklist for randomized controlled trials created by the Joanna Briggs Institute (JBI). It consists of 13 items and the items in the checklist assess selection, performance, identification, and omission bias. Each item in the checklist is scored as "Yes=1, No=0, Uncertain=0, or Not Applicable=0." The maximum score for randomized controlled experimental studies is 13. The higher the total score of the studies, the higher the methodological quality. [21] According to the checklist for quasi-experimental studies created by JBI, three quasi-experimental studies were evaluated. It consists of nine items. Each item in the checklist is scored as "Yes=1, No=0, Uncertain=0, or Not Applicable=0." The maximum score for quasi-experimental studies is 9. The higher the total score of the studies, the higher the methodological quality (Table 3).[22]

### **Risk of Bias Assessment**

The quality of the selected randomized controlled trials was assessed according to six criteria (randomization process, deviations from the intended interventions, outcome measurement bias, missing outcome data, reported outcome bias, and overall bias) in the Cochrane Risk of Bias (RoB 2). According to these criteria, the risk of bias of the studies was classified as "high risk of bias," "risk of suspected bias," and "low risk of bias"

(Table 4).[23] The "Risk Of Bias In Non-Randomized Studies – of Interventions (ROBINS-1)" was used for the quality of the selected non-randomized quasi-experimental studies (Table 5).[24]

### **Ethics of the Study**

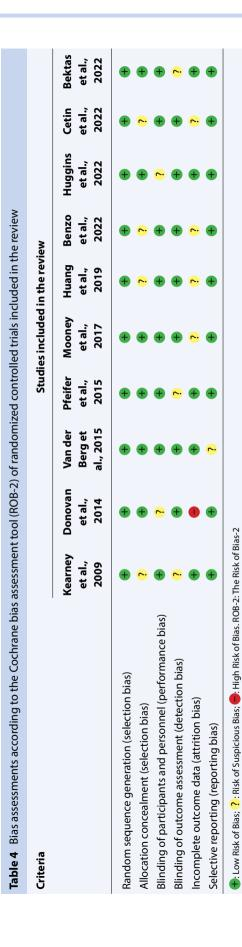
Since the research data were obtained from publications scanned from the literature, there is no need for Ethics Committee approval. All articles included in the study were cited and indicated in the bibliography. The research protocol was registered in the PROSPERO (International Prospective Register of Systematic Reviews) database, which allows the registration of systematic reviews and meta-analysis studies, with the registration number CRD42023417975.

# Limitation of the Research and Contribution to the Field

This systematic review is limited to the databases searched and the studies conducted between 2000 and 2023, the full text of which can be accessed, written in Turkish and English languages, and no Turkish study was found as a result of the searches. Another limitation is that studies other than randomized controlled trials and quasi-experimental studies were not included in the review. The study was limited to n=13 studies included in the sample.

Table 3         Methodological quality evaluations of studies	ological qu	ality evalua	ations of st	ndies										
Working tags	Criterion 1	Criterion Criterion Criterion 1 2 3	Criterion 3	Criterion 4	Criterion 5	Criterion 6	Criterion Criterion 6 7	Criterion 8	Criterion Criterion Criterion Criterion Criterion 8 9 10 11 12 13	Criterion 10	Criterion 11	Criterion 12	Criterion 13	Total (%)
Shepherd et al.,	+	+	I	I	I	+	+	+	+					6/9
Kearney et al.,	+	+	+	+	<i>د</i> ٠	<i>د</i> ٠	+	+	+	+	+	+	+	11/13
Killbourn et al., 2013*	+	+	ı	ı	<i>د</i> ٠	+	+	+	+					(%9'99)
Donovan et al.,	+	<i>~</i> ·	+	<i>د</i> ٠	<i>د</i> ٠	<i>د</i> ٠	+	+	+	+	+	+	+	9/13
Van den Berg	+	+	+	ı	+	<i>د</i> ٠	<i>د</i> ٠	I	+	+	+	+	+	9/13
Pfeifer et al., 2015	+	~	+	<i>د</i> ٠	<i>د</i> ٠	۲.	+	+	+	+	+	+	+	9/13
Mooney et al., 2017	+	+	+	+	1	<i>خ</i>	~-	+	+	+	+	+	+	10/13 (76.9%)
Huang et al., 2019	+	+	+	+	<i>~</i> .	<i>خ</i>	+	+	+	+	+	+	+	11/13 (84.61%)
Plumb Vilardaga et al., 2020*	+	+	I	I	~:	+	+	+	+					(%9.99)
Benzo et al., 2022	+	+	+	~-	~-	+	+	+	+	+	+	+	+	11/13 (84.61%)
Huggins et al., 2022	+	+	+	+	+	+	+	+	+	+	+	+	+	13/13 (100.0%)
Cetin et al., 2022	+	+	+	+	~-	<i>د</i> .	I	+	+	+	+	+	+	10/13 (76.9%)
Bektas et al., 2022	+	+	+	+	+	I	+	+	+	+	+	+	+	12/13 (92.3%)

+: Yes, -: No; ?: Uncertain / It is invalid; Criterion 1 – 13; JBI Criteria for the systematic review checklist for randomized controlled trials; \*: Criterion 1–9; JBI Criteria from the systematic review checklist for quasi-experimental studies



Methodological differences such as the forms and scales used in the studies, the number and composition of the sample, and the type and interpretation of relevant variables are important limitations. This study is important for health professionals, who are users of telehealth applications, to include telehealth applications in their care plans, and to guide the planning of experimental studies on this subject in our country. Telehealth applications will contribute to the literature, patients, health-care professionals, and managers to follow and control the symptoms of cancer patients, increase access to health-care services, maintain treatment, and improve health outcomes such as quality of life, morbidity, and mortality.

### **RESULTS**

# Characteristics of the Studies Included in the Review

### **Study Design**

In the review study, a total of 13 studies published between 2000 and 2023, including ten randomized controlled trials and three quasi-experimental studies were included in the study.[25–37]

# **Evaluation of Methodological Quality of Studies and Risk of Bias**

Randomized controlled trials included in the systematic review received an average score of 9 (min:9; max:13) in the methodological quality assessment, and quasi-experimental studies received an average score of 6 in the methodological quality assessment (Table 3).

Risk of bias assessments of randomized controlled trials is presented in Table 4 and risk of bias assessments of quasi-experimental studies is presented in Table 5.

### **Country**

The reviewed studies were conducted in the United Kingdom (n=1), United States of America (n=6), Netherlands (n=1), Taiwan (n=1), Australia (n=2), and Türkiye (n=2). The study was conducted within units and institutions such as cancer center, university hospitals, medical center, and chemotherapy unit.

### **Participant**

The total number of participants in the studies included in the systematic review was 1164 and consisted of patients diagnosed with breast cancer, colorectal cancer, lung cancer, ovarian cancer, head and neck cancer, cancer patients, prostate cancer, and upper gastrointestinal cancer. The ages of the participants who accepted to the study were 18 years and older (Table 6).

**Table 5** Bias evaluations of quasi-experimental studies included in the review according to Risk of Bias in Non-Randomized Studies-of Interventions (ROBINS-1)

Criteria	Stu	idies included in the rev	riew
	Shepherd et al., 2006	Killbourn et al., 2013	Plumb Vilardaga et al., 2020
1 Bias due to confounding	Medium risk	Medium risk	Medium risk
2 Bias in selection of participants into the study	Medium risk	Medium risk	Medium risk
3 Bias in classification of interventions	Low risk	Serious risk	Medium risk
4 Bias due to deviations from intended interventions	Serious risk	Medium risk	Low risk
5 Bias due to missing data	Low risk	Medium risk	Low risk
6 Bias in measurement of outcomes	Low risk	Serious risk	Low risk
7 Bias in selection of the reported result	Low risk	Medium risk	Medium risk

### **Type and Content of Intervention**

The studies included in the systematic review, used mobile phone-based remote monitoring, [26] web-based message boards, [28] video-based disease self-management (e-health), [29] a simple telehealth messaging device [30] connected to a home phone, a daily phone call with an automated system, [31] web-based telehealth methods, [32,34] telephone and internet-based mobile application, [35] telephone-based telehealth methods, [27,36] remote video conferencing method, [25] and finally a telephone interview. [33]

### **Intervention Time**

In the studies analyzed, the intervention period varied between a minimum of 2.5 months and a maximum of 4.5 months.[29,35,36]

### **Evaluation Criteria**

The evaluation criteria for the studies included in the systematic review were physiologic symptoms, psychological symptoms, and quality of life measures. Secondary outcomes include social support, [27] sleep difficulties, [31] nutritional status, [35] and self-efficacy, [37]

# Impact of Telehealth Interventions on Symptom Management

In the studies included in the systematic review, the effect of telehealth intervention on symptom management in cancer patients and the effectiveness of telehealth after the intervention were evaluated (Table 6). In addition to physiological symptoms, psychological symptoms and quality of life, symptoms such as social support, sleep difficulties, nutritional status, and self-efficacy were evaluated after interventions using telehealth applications. In the studies, we included in the review, it was generally found that telehealth interventions reduced physiological and psychological symptoms and improved quality

of life. Only one study found that the telehealth intervention did not change the quality of life[35] and another study found that it had no effect on the symptom of diarrhea, a physiological symptom (Table 7).[31]

### **DISCUSSION**

In this systematic review, the results of 13 studies examining the effect of telehealth on symptom management in individuals with cancer were discussed.

It is seen that telehealth applications applied in the studies included in the review were applied to patients diagnosed with cancer such as breast cancer, colorectal cancer, ovarian cancer, head and neck cancer, lung cancer, prostate cancer, gastrointestinal cancer, [27–30,32,34,35] and cancer patients without a specific type. [25,31,33,36,37] The telehealth interventions implemented were telephone, [26,30,31,33,36] internet, [28,32,34,37] video, [25,29] and both internet and telephone [35] based interventions.

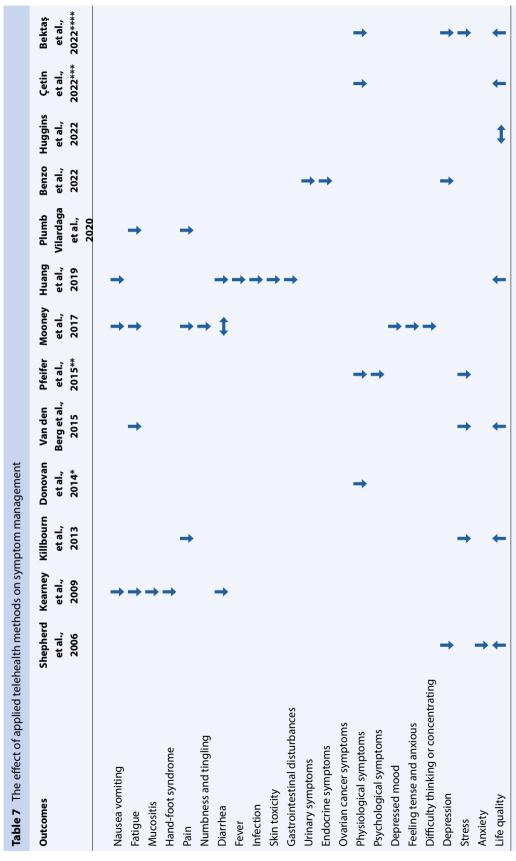
Telehealth application is known to be effective in the symptom management of cancer patients [28,30] and to support health care because it is easy to access health services, [14] convenient [11] and far from the treatment center of patients, and supports patients living in rural areas. [15] In some of the studies included in the review, it is seen that it is applied in areas far from the center. [26,28,29,33] Since telehealth applications support health services, we think that telehealth applications should be integrated into cancer patients at home, workplaces, and schools and should be included in the scope of complementary health insurance.

Most of the interventions usually took place over a period of 2.5–4.5 months. Interventions were provided on a weekly basis, either once or twice a week. These different interventions prevented comparisons

Author, year (Country)	Study design	Unit/ organisation	Sample/ age	Sample characteristics	Evaluated symptom	Evaluation tool	Intervention	Intervention time	Follow-up time	Telehealth application
Kearney et al.,[25] 2009* (UK)	RCS	5 specialist cancer centers and 2 local districts	n=112 Patients over 18 years of age	Patients with breast, colorectal and lung cancer	Physiological symptoms (nausea, vomiting, fatigue, mucositis, hand-foot syndrome and diarrhaa)	Paper-based survey	Symptom management to symptoms that occur after chemotherapy and persist over	Reporting symptoms via cell phone twice daily and throughout four cycles of chemotherany	-Before chemo- therapy -Chemotherapy cycles (2,3,4 and 5)	Mobile phone-based, remote monitoring, advanced symptom management
Donovan et al.,[26] 2014* (USA)	RCS	19 through the nurse license compact and six through individual state licenses	n=65 Female patients over 18 years of age	Patients with ovarian cancer	dainted) Having more than three ovarian cancer sed on patient reporting	Symptom representation questionnaire (SRQ)	a 45 72 in period who consented who consented to the interventi- on were given an orientation book containing user ID, password and operating procedures. - Participants were generally informed by	Reminder email every 10–14 days from the start	- Beginning - 2 weeks after the intervention - 6 weeks after the intervention	ystein (Azyna) A training meth- od delivered via wed abased mes- sage boards (Written Rep- resentational Intervention to Relieve Symp- toms).
Van den Berg et al.,[27] 2015* (Netherlands)	RCS	One university and five district hospitals in the Netherlands	n=150 Female patients over 18 years of age	Patients with breast cancer	Cancer symptoms (Stress, fatigue) Life quality Despair	Symptom Checklist-90 (SCL-90) European Insti- tute for Cancer Research and Treatment Quality of Life Survey (EORTC	cognitive behavioral therapy voral therapy -Participants were informed by e-mail every week to mainta- in commitment.	16 weeks from start, weekly practice	- Beginning - 2 months after the intervention - 4 months after the intervention - 1st year after intervention.	eHealth BREATHE: video-based self-disease management:
Pfeifer et al.,[28] 2015* (USA)	RCS	Metropolitan university edu- cation clinic	n=86 Patients over 18 years of age	Patients with head and neck cancer	Stress Physiological and psychologi- cal symptoms	Functional Assessment of Cancer Treat- ment (FACT-G) Memorial Symptom As- sessment Scale (MSAS)	- Evaluated by asking questions to be answered with a telehealth device If the patient did not respond for 3 days, the participant was contacted by the coordinator and asked the reason for the pon-compliance.	- On the 1st day of treatment and at the end of treatment, patients should wait 5–10 min each day.	- Beginning - 3 weeks after the intervention - 3 weeks after treatment is completed	Disease management with a simple telehealth mes- saging device connected to a home phone (The Health Buddy Appli- ance Device)

Table 6 Cont.	ıt.									
Author, year (Country)	Study design	Unit/ organisation	Sample/ age	Sample characteristics	<b>Evaluated</b> symptom	Evaluation tool	Intervention	Intervention time	Follow-up time	Telehealth application
Mooney et al.,[29] 2017* (USA)	RCS	Intermountain West a cancer center and a comprehensive cancer center in the South	n=178 Patients over 18 years of age	Cancer patients	Symptom distress (fa- tigue, nausea, vomiting, pain, numbness and tingling, weak- ness, diarrhea, depressed mood, difficulty sleeping, cyanosis, weak- ness, feeling nervous or anxious, pain in the mouth, difficulty think-	Symptom severity (scoring 0-10, 0: no symptoms, 10: severe)	-Patients generated a total of twenty-nine different answers from the phone every day before noon in the phone calls with the automatic system.	Symptoms were monitored daily.	It was evaluated on the 7 <sup>th</sup> day, 30 <sup>th</sup> day, 60 <sup>th</sup> day, 120 <sup>th</sup> day.	A daily phone call with an automated system
Huang et al.,[30] 2019* (Taiwan)	RCS	Pulmonol- ogy service of a medical center in northern Taiwan	n=55 Patients over 20 years of age	Patients with lung cancer	Symptom distress (nauses, vomiting, fever, infection, skin toxicity, diarrhea, oral mucositis, gastrointestinal disturbances) Life quality Stress	Eastern Cooperative Oncology Group Performance Status Scale (ECOG-PS) European Organization for Research and Treatment of Cancer Quality of Life Survey	- Web-based training was provided from the mobile phones of the participants.	- Every 2 weeks for 3 months	- After a base- line assessment followed by a 1, 2 and 3 month web-based health educa- tion program	A web-based health educa- tion program
Benzo et al.,[31] 2022* (USA)	RCS	Cancer center	n=192 Male patients over 50 years of age	Patients with advanced prostate cancer	Urinary incontinence Urinary irritation Urinary irritation Bowel function Hormonal function Sexual function Depression	tress scale Extended Prostate Cancer Index Compound (EPIC-26) Patient-Re- ported Results Measurement Information System Fatigue Short Form (PROMIS)	- Group therapy (web-based cognitive behavioral stress management) was applied from the tablet given to the participants.	- Every week for 10 weeks	- Baseline was evaluated at 6 and 12 weeks.	Web-based cognitive be- havioral stress management.

Author, year Study         Uniffy design         Openanisation         Sample of parterning         Forlands profit         Franction time         Front profit         Profit profit	Table 6 Co	Cont.									
RCS Upper GIA clinic n=111 Patients with Life quality EQ-SD-SL -Nutrition rec status sore 18 upper GI cancer Nutritional PG-SGASF ormanendations biweekly for 18 head and neck community and two runal status or and two runal	Author, year (Country)		Unit/ organisation	Sample/ age	Sample characteristics	<b>Evaluated symptom</b>	Evaluation tool	Intervention	Intervention time	Follow-up time	Telehealth application
RCS   Daytime che   n=90	Huggins et al,[32] 2022* (Australia)	RCS	Upper Gl^ clinic		Patients with upper Gl cancer	Life quality Nutritional status	EQ-5D-5L PG-SGASF	- Nutrition recommendations for symptoms were provided to the participants via the internet or mobile applications	Weekly or biweekly for 18 weeks	All groups were evaluated at 3, 6 and 12 months.	Phone and in- ternet enabled mobile applica- tion (myPace)
Page	Cetin et al.,[33] 2022* (Türkiye)	RCS	Daytime che- motherapy unit	n=90 Patients over 18 years of age	Cancer patients	Cancer symptoms Life quality	FACT-G Quality of Life Scale	-Symptom triage was provided to the participants via	- During the 3-month follow-up, the participants were	All groups were evaluated after 3 months.	Telephone symptom triage protocol (Tele- TRIAGE)
Quasi-       Regional treat-       n=25       Cancer patients       Anxiety       The hospital regional regions and depression and behavioral tech- the patient is mental ment center       Anxiety scale and neck one sessions and depression and behavioral tech- the patient is mental mental mental       Anxiety scale anxiety scale inques interven- suitable, twice a situable, twice a situable, twice a situable, twice a suitable, twice a situable, twice a situable, twice a situable, twice a situable, twice a situable will be and neck pain study       Patients over 18       Patients with pain study       Stress       Effect of Event provided intervention to region from the start pain study       Find quality pain pain pain study       Pain possibility pain pain pain pain pain pain study       Find quality pain pain pain pain pain pain pain provided and two rural medical center years of age cancer treat- mental medical center years of age cancer treat- community       Patients over 21 advanced pain pain provided and two rural pain pain pain provided pain prov	Bektas et al, [34] 2022* (Türkiye)	RCS	Medical oncology university hospital	n=60 Patients over 18 years of age	Cancer patients	Symptoms Life quality Depression Self-sufficiency	EORTC QLQ-C30 The Rotterdam Symptom Checklist Beck depression		-2 h a week for 3 months		Web-based training pro- gram
Quasi-       Radiation on-       n=16       Patients with ead and neck mental       Stress       Effect of Event of Event of Event of Event or Scale       Intervention to Event or Scale       Effect of Event or Scale       Intervention to Event or Eve	Shepherd et al, [35] 2006* (Australia)	Quasi- experi- mental study	Regional treat- ment center	n=25 Patients over 18 years of age	Cancer patients	Anxiety Depression Life quality	The hospital depression and anxiety scale FACT-G	Cognitive behavioral techniques intervention for four or six sessions		-Just before the first date - Immediately after the last appointment and	Remote video conferencing method
Quasi-       Residents 60       n=24       Patients with Pain       Pain       - Participants       - Four sessions         experi-       meters from the Patients over 21 advanced       Tiredness       Patient-Re-       were provided of 45-60 mi-         mental       medical center       years of age       cancer       Psychological       ported Results       with telephone       nutes         study       and two rural       Measurement       treatment ses-       Information       sions.         cancer treat-       System Fatigue       System Fatigue         ment clinics       Hospital         Anxiety and De-       Anxiety and De-	Killbourn et al,[36] 2013* (USA)	Quasi- experi- mental study	Radiation on- cology clinic	n=16 Patients over 18 years of age	Patients with head and neck cancer	Stress Pain Life quality Social support	Effect of Event Scale Pain Disability Index FACT-G Interpersonal	Intervention to ease and allevi- ate symptoms (EASE)	-Eight sessions from the start	- Beginning - Beginning - I month after the intervention - 3 months after the intervention	Phone-based psychosocial intervention method
pression Index	Plumb Vilardaga et al.,[37] 2020* (USA)	Quasi- experi- mental study	Residents 60 meters from the medical center and two rural community cancer treatment clinics		Patients with advanced cancer	Pain Tiredness Psychological distress	PDI Patient-Re- ported Results Measurement Information System Fatigue Short Form Hospital Anxiety and De- pression Index	- Participants were provided with telephone treatment ses- sions.	- Four sessions of 45-60 mi- nutes	- Remotely evaluated at baseline and after intervention.	Phone call



\*. Although it is called a physiological symptom, it is not detailed; \*\*\*: Although it is called physiological and psychological symptoms; it is not detailed; \*\*\*\*! Statistically is called physiological symptoms in chemotherapy, there is no detailed information about the symptoms; \*\*\*\*\*: Symptoms are not detailed. J.: Statistically significant decrease. \*\*\*: Statistically no difference

according to the length or frequency of the intervention. The studies did not apply a specific duration to a specific symptom, and the optimal duration, how long it should be applied and monitored, is unclear. These interventions were applied to cancer patients undergoing treatment, but it was not specified which drugs and doses were used with the telehealth intervention.

In a study published in 2011, Porter suggested that different types of interventions may be more or less effective depending on the stage of the disease.[38] According to this theory, it was observed that patients included in the study were generally administered telehealth interventions regardless of their cancer stage.

It is noteworthy that seven of the 13 studies included in our study were created with telehealth interventions[26,27,30,31,33,35,36] delivered over the phone. We think that telehealth interventions for cancer patients may be effective in addressing some common cancer-related symptoms. However, the study needs to be updated as more evidence becomes available for each type of cancer and each symptom that may occur.

### **Physiological Symptoms**

The interventions included in our research were developed for physiological symptoms pain, [27,31,33] vomiting,[26,31,32] fatigue,[26,29,31,33] nausea, hand-foot syndrome, [26] numbness and tingling, fever, infection, skin toxicity, oral mucositis, [32] urinary incontinence, urinary irritation, bowel function, and hormonal function[34] and tested for symptom management ability. Telehealth interventions have been reported to be effective in reducing physiological symptoms in patient populations diagnosed with cancer, particularly in people with breast[26,29] and lung cancer.[26,32] Only one study found no effect of a telehealth intervention for diarrhea symptoms. [31] We predict that this may reflect the difficulties of coping with the symptom of diarrhea with daily short phone calls.

Cognitive behavioral intervention,[27] telephonic self-care management,[31] and short telephone sessions[33] were applied to cancer patients to manage pain symptom. In all three studies, telehealth interventions were found to be effective on pain symptoms.

Web-based training[32] was provided with advice on the use of pharmacologic use, the use of distraction and relaxation techniques, and dietary advice,[26] telephone self-care management[31] to manage symptoms of nausea and vomiting. These telehealth applications were found to be effective on nausea and vomiting symptoms.

To manage the symptom of fatigue, advice on pharmacological use, use of distraction and relaxation techniques, dietary advice,[26] BREATHE (self-help program) application,[29] and short phone call sessions[33] were applied. These methods have been reported to have a positive effect on the management of fatigue symptom.

One of the telehealth applications for diarrhea symptom is a web-based application[32] and the other is phone calls.[26,31] The telehealth interventions provided diarrhea symptom management in two studies. In the study conducted by Mooney et al.,[31] it was found that the telehealth method applied for diarrhea symptom did not have any effect.

In some studies, the symptoms assessed were not clear.[28,30,36,37] In these studies, symptoms were evaluated as physiological symptoms. When we evaluate these studies, web-based education application,[28] disease management application with a simple telehealth messaging device connected to the home phone,[30] symptom triage protocol application by phone,[36] and finally web-based education program[37] were applied to cancer patients. Research has reported that each of the telehealth interventions provided physiological symptom control.

### **Psychological Symptoms**

In the interventions included in the review, it is seen that telehealth applications applied for psychological symptoms of cancer such as stress,[27,29,30] depression,[25,34,37] anxiety,[25] psychological distress,[33] depressive mood, feeling nervous and anxious, and difficulty in concentration[31] are the subject of research.

Web-based training applications [34,37] and psychological intervention sessions through video conferencing [25] were implemented to manage the symptom of depression. It was determined that the telehealth interventions positively affected the depression symptom.

To manage the stress symptom, cognitive behavioral intervention by telephone,[27] video-based BREATHE (self-help program) application,[29] disease management application with a simple telehealth messaging device connected to the home phone,[30] and web-based training[32] were applied. The telehealth methods applied were found to be effective in stress management.

### **Quality of Life**

Telehealth interventions improve the quality of life of individuals with cancer by providing symptom management.[12] When we examined the results of the research, it was found that telehealth applications improved the quality of life.[25,27,29,32,36,37] In only one study, it was found that the telehealth method applied did not change the quality of life score.[35]

When we examine the studies included in the review one by one, it is seen that telehealth interventions are generally effective in symptom management. However, it is not clear whether telephone interventions alone or video-based applications or a combination of both are more effective in symptom management of cancer patients. In addition, there is heterogeneity in the studies. It is seen that similar symptoms are not evaluated with similar scales (Table 6). This makes it difficult to evaluate the effectiveness of telehealth intervention. Based on these results, it is unclear which telehealth intervention is superior for any cancer symptom, its optimal dose, duration, and technique.

### CONCLUSION

Among telehealth methods, 9 telephone, 2 web and 2 video, 12 physiological, 9 psychological symptom management, and 6 quality of life oriented trainings and counseling with 16-192 (total n=1164) individuals in 2.5-4.5 months were effective in 43 outcomes and similar in 2 outcomes. Telephone was used in the symptom management of patients with breast, colorectal, lung, head-neck, and upper GI tract cancer, web applications were used in the symptom management of patients with lung, ovarian, and prostate cancer and video application was used in the symptom management of patients with ovarian cancer. In addition to routine practice in symptom management, telehealth applications that address reminder, health education and counseling will increase the quality of health service delivery and service quality of health-care organizations for patients with cancer. In this case, the above-mentioned telehealth interventions that will support pharmacologic interventions should include symptom management in all telehealth applications for cancer patients, which is not only a necessity but also an ethical obligation.

As a result, studies have reported that telehealth applications are effective in symptom control of cancer patients. Health professionals can provide symptom management for cancer patients by identifying patients' needs and incorporating telehealth applications into their care plans. In this means, it can contribute to a positive change in both the physiological and psychological well-being and quality of life of cancer patients.

**Peer-review:** Externally peer-reviewed.

**Conflict of Interest:** All authors declared no conflict of interest.

Financial Support: None declared.

**Authorship contributions:** Concept – F.A., Ö.Ö.; Design – F.A., Ö.Ö.; Supervision – Ö.Ö.; Data analysis and/or interpretation – F.A., Ö.Ö.; Literature search – F.A., Ö.Ö.; Writing – Ö.Ö.; Critical review – F.A., Ö.Ö.

#### REFERENCES

- 1. Yin W, Wang J, Jiang L, James Kang Y. Cancer and stem cells. Exp Biol Med Maywood 2021;246(16):1791–801.
- 2. Diori Karidio I, Sanlier SH. Reviewing cancer's biology: An eclectic approach. J Egypt Natl Canc Inst 2021;33(1):32.
- 3. TUIK. Cause of death statistics. Available at: https://data.tuik.gov.tr/Bulten/Index?p=Olum-ve-Olum-Nedeni-Istatistikleri-2021-45715. Accessed June 8, 2023.
- 4. Globocan. Turkiye. Available at: https://gco.iarc.fr/today/data/factsheets/populations/792-turkey-factsheets.pdf. Accessed Apl 2, 2023.
- 5. Globocan. Cancer tomorrow. Available at: https://gco.iarc.fr/tomorrow/en/dataviz/isotype?types=0&sexes=0&mode=population&group\_populations=1&multiple\_populations=1&multiple\_cancers=0&cancers=39&populations=903\_904\_905\_908\_909\_935. Accessed Apl 2, 2023.
- Globocan. Cancer causes. Available at: https://gco.iarc. fr/. Accessed Apr 2, 2023.
- 7. Bektaş H, Sezgin MG. The use of telehealth applications in symptom management in patients with lymphoma. Turkiye Klin J Nurs Sci [Article in Turkish] 2021;13(1):171–8.
- 8. Stevenson W, Bryant J, Watson R, Sanson-Fisher R, Oldmeadow C, Henskens F, et al. A multi-center randomized controlled trial to reduce unmet needs, depression, and anxiety among hematological cancer patients and their support persons. J Psychosoc Oncol 2020;38(3):272–92.
- Velayati F, Ayatollahi H, Hemmat M, Dehghan R. Telehealth business models and their components: Systematic review. J Med Internet Res 2022;24(3):e33128.
- 10. Steingass SK, Maloney-Newton S. Telehealth triage and oncology nursing practice. Semin Oncol Nurs 2020;36(3):151019.
- 11. Dinesen B, Nonnecke B, Lindeman D, Toft E, Kidholm K, Jethwani K, et al. Personalized telehealth in the future: A global research agenda. J Med Internet Res 2016;18(3):e53.
- 12. Piraux E, Caty G, Reychler G, Forget P, Deswysen Y. Feasibility and preliminary effectiveness of a tele-pre-

- habilitation program in esophagogastric cancer patients. J Clin Med 2020;9(7):2176.
- 13. Dennett A, Harding KE, Reimert J, Morris R, Parente P, Taylor NF. Telerehabilitation's safety, feasibility, and exercise uptake in cancer survivors: Process evaluation. JMIR Cancer 2021;7(4):e33130.
- 14. Cannon C. Telehealth, mobile applications, and wearable devices are expanding cancer care beyond walls. Semin Oncol Nurs 2018;34(2):118–25.
- 15. Fox P, Darley A, Furlong E, Miaskowski C, Patiraki E, Armes J, et al. The assessment and management of chemotherapy-related toxicities in patients with breast cancer, colorectal cancer, and Hodgkin's and Non-Hodgkin's lymphomas: A scoping review. Eur J Oncol Nurs 2017;26:63–82.
- 16. Denis F, Lethrosne C, Pourel N, Molinier O, Pointreau Y, Domont J, et al. Randomized trial comparing a web-mediated follow-up with routine surveillance in lung cancer patients. J Natl Cancer Inst 2017;109(9):436.
- 17. Vallerand JR, Rhodes RE, Walker GJ, Courneya KS. Social cognitive effects and mediators of a pilot telephone counseling intervention to increase aerobic exercise in hematologic cancer survivors. J Phys Act Health 2018;16(1):43–51.
- 18. Page MJ, McKenzie JE, Bossuyt PM, Boutron I, Hoffmann TC, Mulrow CD, et al. The PRISMA 2020 Statement: An updated guideline for reporting systematic reviews. Int J Surg 2021;88:105906.
- 19. Amir-Behghadami M, Janati A. Population, intervention, comparison, outcomes and study (PICOS) design as a framework to formulate eligibility criteria in systematic reviews. Emerg Med J 2020;37(6):387.
- 20. Ouzzani M, Hammady H, Fedorowicz Z, Elmagarmid A. Rayyan A web and mobile app for systematic reviews. Systematic Reviews 2016;5:210.
- 21. Hür G, Zengin H, Suzan ÖK, Kolukısa T, Eroğlu A, Çınar N. Turkish adaptation of Joanna Briggs Institute (JBI) critical appraisal checklist for randomized controlled trials. J Adv Res Health Sci [Article in Turkish] 2022;5(2):112–7.
- 22. Tufanaru C, Munn Z, Aromataris E, Campbell J, Hopp L. Chapter 3: Systematic reviews of effectiveness. In: Aromataris E, Munn Z, editors. JBI Manual for evidence synthesis. South Australia: JBI; 2020.
- 23. Higgins JP, Thompson SG, Deeks JJ, Altman DG. Measuring inconsistency in meta-analyses. BMJ 2003;327(7414):557–60.
- 24. Sterne JAC, Hernán MA, Reeves BC, Savović J, Berkman ND, Viswanathan M, et al. ROBINS-I: A tool for assessing risk of bias in non-randomized studies of interventions. BMJ 2016;355;i4919.
- 25. Shepherd L, Goldstein D, Whitford H, Thewes B, Brummell V, Hicks M. The utility of videoconferencing to provide innovative delivery of psychological

- treatment for rural cancer patients: Results of a pilot study. J Pain Symptom Manage 2006;32(5):453–61.
- 26. Kearney N, McCann L, Norrie J, Taylor L, Gray P, McGee-Lennon M, et al. Evaluation of a mobile phone-based, advanced symptom management system (ASyMS) in the management of chemotherapy-related toxicity. Support Care Cancer 2009;17(4):437–44.
- 27. Kilbourn KM, Anderson D, Costenaro A, Lusczakoski K, Borrayo E, Raben D. Feasibility of EASE: A psychosocial program to improve symptom management in head and neck cancer patients. Support Care Cancer 2013;21(1):191–200.
- 28. Donovan HS, Ward SE, Sereika SM, Knapp JE, Sherwood PR, Bender CM, et al. Web-based symptom management for women with recurrent ovarian cancer: A pilot randomized controlled trial of the WRITE Symptoms intervention. J Pain Symptom Manage 2014;47(2):218–30.
- 29. Van den Berg SW, Gielissen MF, Custers JA, van der Graaf WT, Ottevanger PB, Prins JB. BREATH: Web-based self-management for psychological adjustment after primary breast cancer Results of a multicenter randomized controlled trial. J Clin Oncol 2015;33(25):2763–71.
- 30. Pfeifer MP, Keeney C, Bumpous J, Schapmire TJ, Studts JL, Myers J, et al. Impact of a telehealth intervention on quality of life and symptom distress in patients with head and neck cancer. J Community Support Oncol 2015;13(1):14–21.
- 31. Mooney KH, Beck SL, Wong B, Dunson W, Wujcik D, Whisenant M, et al. Automated home monitoring and management of patient-reported symptoms during chemotherapy: Results of the symptom care at home RCT. Cancer Med 2017;6(3):537–46.
- 32. Huang CC, Kuo HP, Lin YE, Chen SC. Effects of a web-based health education program on quality of life and symptom distress of initially diagnosed advanced non-small cell lung cancer patients: A randomized controlled trial. J Cancer Educ 2019;34(1):41–9.
- 33. Plumb Vilardaga JC, Winger JG, Teo I, Owen L, Sutton LM, Keefe FJ, et al. Coping skills training and acceptance and commitment therapy for symptom management: Feasibility and acceptability of a brief telephone-delivered protocol for patients with advanced cancer. J Pain Symptom Manage 2020;59(2):270–8.
- 34. Benzo RM, Moreno PI, Noriega-Esquives B, Otto AK, Penedo FJ. Who benefits from an eHealth-based stress management intervention in advanced prostate cancer? Results from a randomized controlled trial. Psychooncology 2022;31(12):2063–73.
- 35. Huggins CE, Hanna L, Furness K, Silvers MA, Savva J, Frawley H, et al Effect of early and intensive telephone or electronic nutrition counselling delivered to people with upper gastrointestinal cancer on quality of life:

- A three-arm randomised controlled trial. Nutrients 2022;14(15):3234.
- 36. Cetin AA, Bektas H, Coskun HS. The effect of telephone triage on symptom management in patients with cancer undergoing systemic chemotherapy: A randomized controlled trial. Eur J Oncol Nurs 2022;61:102221.
- 37. Bektas H, Coskun HS, Arikan F, Ozcan K, Tekeli A, Kondak Y, et al. Development and evaluation of the
- efficacy of a web-based education program among cancer patients undergoing treatment with systemic chemotherapy: A randomized controlled trial. Support Care Cancer 2022;30(7):6021–33.
- 38. Porter L, Keefe F, Garst J, Baucom D, Mcbride C, Mckee D, et al. Caregiver-assisted coping skills training for lung cancer: Results of a randomized clinical trial. J Pain Symptom Manage 2011;41(1):1–13.